

Test Gauge Manifold by Innovative Controls


includes bezel, manifold, 2 plugs, label, 2 screws and 4 elbow fittings

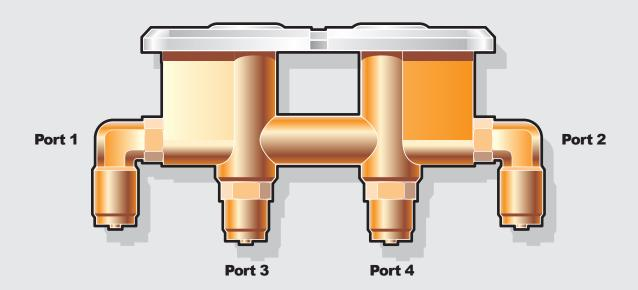
Additional Fittings Available



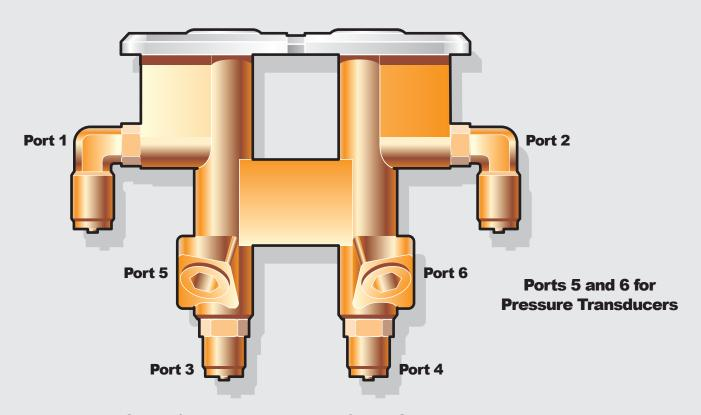


Custom Graphics Available





4 Port Test Gauge Manifold Assembly with Two 90° Swivel Fittings and Two Straight Fittings Installed



6 Port (Pressure Transducer) Manifold with Two 90° Swivel and Two Straight Fittings

Other Fittings Available

